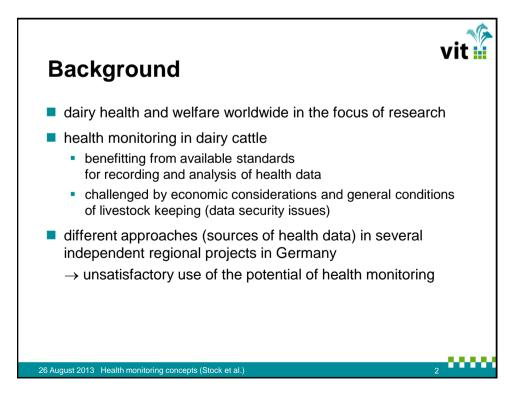
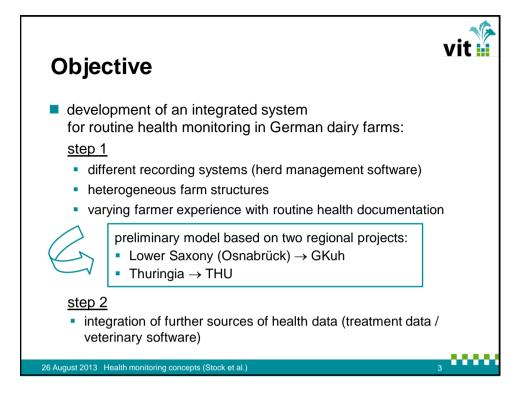


Health monitoring concepts for long-term improvement of dairy health

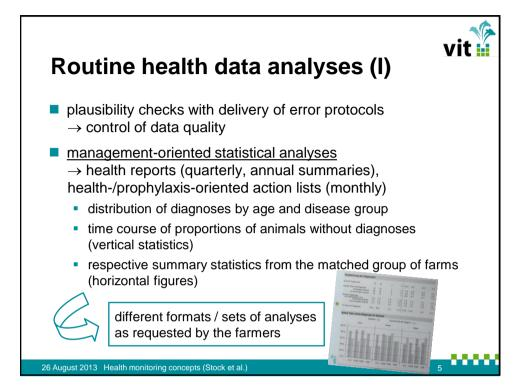
K.F. Stock¹, D. Agena¹, R. Schafberg², F. Reinhardt¹

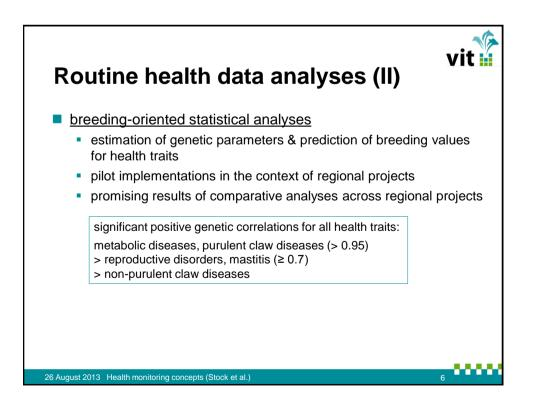
- Vereinigte Informationssysteme Tierhaltung w.V. (vit), Verden / Aller, Germany
 Martin-Luther-University Halle-Wittenberg, Institute of Agricultural and Nutritional Sciences, Halle / Saale, Germany
- Email: friederike.katharina.stock@vit.de

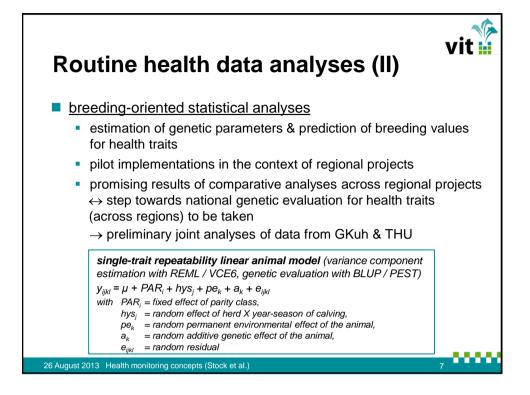


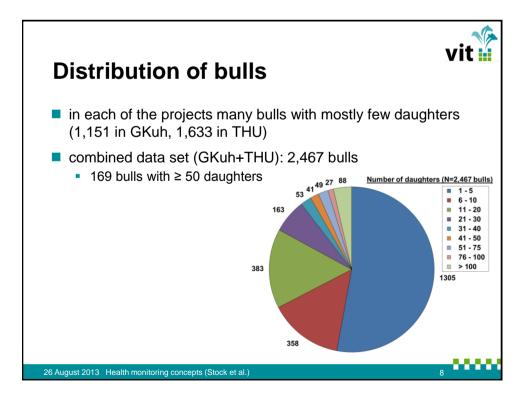


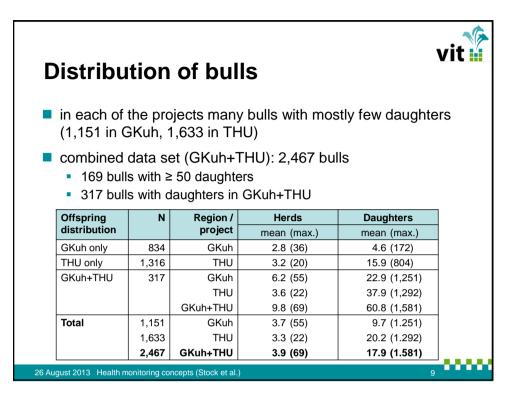
| Outline of | regional pr | ojects | vit |
|--|---|--|--|
| Key figure | GKuh | THU | 332 |
| Region in Germany | Northwest (Osnabrück) | Mideast (Thuringia) | |
| Starting point | No existing health- recording system → installation with intense on-farm support | Long-term experience in electronic documentation (incl. health data) → some adjustments | |
| Total no. of farms | 63 | 23 | Ernähnung, Landwittschaft und Verbraucherschutz |
| Farm size (average no. of cows per farm 2011/2012) | 103 (max. 567) | 768 (max. 1.710) | PT Bundesanstalt für Landwirtschaft und Emähr |
| Time horizont | 01.01.2010 - 30.06.2013 | 01.01.2009 - 30.06.2013 | |
| Total no. of females (all farms, whole period) | 21,395 incl. 12,788 cows | 61,703 incl. 37,342 cows | |
| Total no. of health events (first diagnoses of disease) | 27,995 | 275,588 | vit 🚺 🔘 |
| No. of animals with ≥ 1 diagnosis record | 9,093 | 44,423 | MLU |
| 26 August 2013 Health monitoring | | | |











Disease frequencies & heritabilities

| Health trait | N | LIR [%] | h² | N _{daughters} for r ² =0.5 ** |
|---|---|--------------------------------|-------------------------------|--|
| Early mastitis (-10 to 50 DIM) | 76,123 | 20.2 | 0.050 0.005 | 78 |
| Late mastitis (51 to 305 DIM) | 62,192 | 30.7 | 0.092 0.008 | 42 |
| Retained placenta | 79,512 | 10.9 | 0.040 0.005 * | 98 |
| Ovary cycle disturbances | 62,164 | 8.4 | 0.042 0.003 | 93 |
| Ketosis | 74,807 | 3.5 | 0.026 0.005 * | 150 |
| Milk fever | 81,197 | 4.3 | 0.024 0.004 * | 163 |
| Abomasal displacement to the left | 68,927 | 3.0 | 0.034 0.004 * | 115 |
| Non-purulent claw diseases | 61,129 | 26.7 | 0.096 0.008 | 40 |
| Interdigital hyperplasia / Corns | 57,194 | 8.0 | 0.172 0.012 | 22 |
| Purulent claw diseases | 63,781 | 41.3 | 0.086 0.007 | 45 |
| Claw ulcers | 58,279 | 17.1 | 0.104 0.008 | 37 |
| Digital dermatitis / Mortellaro | 58,632 | 17.8 | 0.083 0.009 | 47 |
| Digital phlegmon / Panaritium | 58,078 | 12.6 | 0.053 0.007 | 73 |
| LIR = lactation incidence rate = no. of affected lactati with at least 1 diagnosis; unaffected lactation = at ris 'transformed heritabilities (binary traits): 0.110-0.20 | ions / no. of affe k lactation witho | ted+unaffecte ut diagnosis; | ed lactations; affected lacta | ation = lactation |

26 August 2013 Health monitoring concepts (Stock et al.)

....

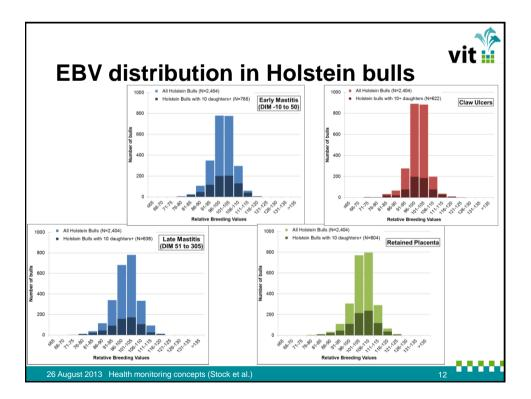
VIT GKuh+THU

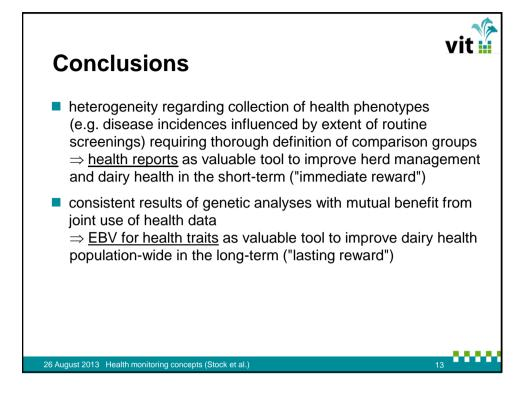
0000

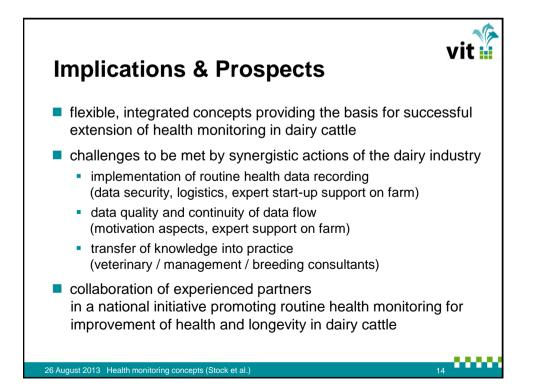
Distribution of EBV

| Health trait | Base bulls (N=1,439) [*] | All bulls (N=2,467) | |
|-----------------------------------|--------------------------------------|------------------------|----------------------|
| | std _{EBV} | std _{EBV} | range _{EBV} |
| Early mastitis (-10 to 50 DIM) | 6.37 | 5.65 | 77 - 121 |
| Late mastitis (51 to 305 DIM) | 6.92 | 6.37 | 74 - 124 |
| Retained placenta | 6.90 | 6.17 | 70 - 120 |
| Ovary cycle disturbances | 6.17 | 5.56 | 62 - 122 |
| Ketosis | 5.72 | 5.21 | 76 - 123 |
| Milk fever | 5.81 | 5.29 | 68 - 120 |
| Abomasal displacement to the left | 7.08 | 6.17 | 59 - 118 |
| Non-purulent claw diseases | 6.02 | 5.22 | 57 - 133 |
| Interdigital hyperplasia / Corns | 6.39 | 5.62 | 40 - 121 |
| Purulent claw diseases | 6.03 | 5.35 | 71 - 127 |
| Claw ulcers | 6.01 | 5.31 | 64 - 126 |
| Digital dermatitis / Mortellaro | 6.19 | 5.38 | 53 - 133 |
| Digital phlegmon / Panaritium | 5.52 | 5.07 | 73 - 121 |


26 August 2013 Health monitoring concepts (Stock et al.)











EBV reliabilities (approximation)

vit

| No. of progeny (n) | EBV reliability * | | | | |
|-----------------------|----------------------|----------------------|----------------------|---------|--|
| | h ² =0.05 | h ² =0.07 | h ² =0.10 | h²=0.15 | |
| 5 | 0.06 | 0.08 | 0.11 | 0.16 | |
| 10 | 0.11 | 0.15 | 0.20 | 0.28 | |
| 15 | 0.16 | 0.21 | 0.28 | 0.37 | |
| 20 | 0.20 | 0.26 | 0.34 | 0.44 | |
| 25 | 0.24 | 0.31 | 0.39 | 0.49 | |
| 50 | 0.39 | 0.47 | 0.56 | 0.66 | |
| 75 | 0.49 | 0.57 | 0.66 | 0.75 | |

* approximation: $r^2 = n / (n + k)$ with $k = (4 - h^2) / h^2$

26 August 2013 Health monitoring concepts (Stock et al.)